













































Contents



P04 Methodology & Introduction P06 Music listening in 2019 "The rich music library and convenience are cited as top reasons for using streaming services."

P08 Music streaming is popular across the world



P10 Device usage across age groups is varied

540/ 0 say they love or are fanatical about music.

P12 A global picture of music lovers

"This year's
Top 10 paints
a diverse
picture of
music listening."

P14 The world's favourite genres

"Music purchasing habits vary across age groups."

P16 Music purchasing around the world

"Across the world, radio remains an important part of people's listening experience."


P18 Radio listening

20% stream rip music from illegal sites.

P20 Unlicensed music

"Social media plays a big part in engagement with music."

P22 Country focus: China



P24 Country focus: India

25 Ohns
Time spent listening to music each week in Mexico.

P26 Country focus: Mexico

"Home-grown talent amongst favourite genres."

P28 Country focus: South Korea

Methodology

IFPI conducted global research in April-May 2019 which explored the way consumers engage with and access music across licensed and unlicensed services.

Fieldwork questioned a demographically representative sample of the online population aged 16-64 in the following territories: Argentina, Australia, Brazil, Canada, France, Germany, Italy, Japan, Mexico, Netherlands, New Zealand, Poland, Russia, South Africa, South Korea, Spain, Sweden, United Kingdom and United States. The study was also conducted in China and India but results from these two countries are not included in "global" figures. These twenty-one territories accounted for 92.6% of global recorded music market revenues in 2018, according to IFPI's Global Music Report 2019.

In total, 34,000 internet users were surveyed with higher numbers of respondents in larger markets. Nationally representative quota samples of between 1,000-3,000 respondents were set in accordance with online population size and demographic structure, as determined by the latest respective census data in each territory. This ensured that a standard error of +/- 3% was achieved throughout the data, at a 95% confidence level. Study design, construction, and analysis was conducted by IFPI with fieldwork organised by AudienceNet.

© IFPI 2019. All data, copy and images are subject to copyright.



Introduction

A look at how recorded music is enjoyed around the world.



Music has always held an important place in people's lives, of course, but this year's report tells a story of fans' ever-growing global engagement with music. In fact, most people identify as "loving" or being "fanatical" about music. At a time when multiple forms of media vie for fans' attention, they are not only choosing to spend more of their time listening to – and engaging with – music but they are doing so in increasingly diverse ways.

This group of highly engaged fans seeks to listen, share and interact with music in their everyday lives in new ways through technology, social media, live gigs and performances and more. We also take a closer look at the vibrant music markets of China, India, Mexico and South Korea.

"This report paints a vibrant picture of a world enjoying the widespread availability of rich and varied music. Record companies work every day to make this happen."

As we explore listening habits at a country level, we see how fans are embracing local genres, not only enriching their lives but also shaping their culture.

The report also shows that, while fans access music differently from country to country, the ease of access and availability of large catalogues of music make streaming the most popular choice – among all generations of music listeners.

The enduring partnership between record companies and artists is the bedrock on which this growing, exciting global world of passionate music listeners is built. Record companies invest more than US\$5.8 billion in marketing and A&R each year, building the systems and partnerships to enable the licensing of more than 50 million tracks to hundreds of digital services worldwide. They collaborate with their artists to help connect them with fans around the world.

The report also highlights that the availability of music through unlicensed methods, or copyright infringement, remains a real threat to the music ecosystem. Practices such as stream ripping are still prevalent and return nothing to those who create and invest in music – jeopardising the health of the music ecosystem.

IFPI's Music Listening 2019 paints a vibrant picture of a world enjoying the widespread availability of rich and varied music. Record companies work every day to make this happen.

FRANCES MOORE
CHIEF EXECUTIVE, IFPI

istening

Across the world, more music is being listened to in increasingly varied ways. Based on research conducted by IFPI in 2019 across 19 leading music markets this report provides an insight into music listening habits.

Streaming music popular globally

(((0))

listen to music through on-demand streaming

There is a surge when it comes to older age groups using music streaming services

The highest rate of growth for use of streaming services is in the 35-64 age group

of 35-64s used a music streaming service in the past month

(+8% from 2018)

Time spent listening to music each week is up

More than the 17.8-hour average in 2018

More than 2.6 hrs daily

That is the listening to



tracks

品品品品品品品品 equivalent of 月月月月月月月 员员员员员员员员 民民民民民民民民 民民民民民民民民 民民民民民民民民 three minute 月月月月月月

Fans are highly engaged with music



say they love or are fanatical about music

Copyright infringement remains a threat

use illegal stream ripping services



Engagement with music streaming

listen to music through on-demand streaming.

Time spent listening.

Time spent listening to music through audio streaming each week

listened to music through audio streaming services in the last month

of 16-24 year olds
used paid streaming
in last month (highest
of all age brackets)

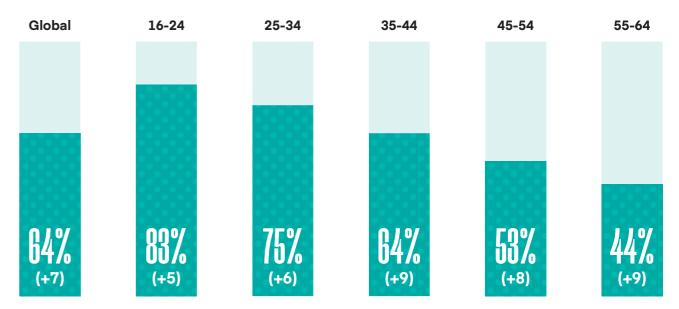
of 16-24-year olds
used audio streaming
services in the last day

3.5 hrs

Time spent listening to music via video streaming each week

In 2019, engagement with on-demand streaming is high across both paid and free services and all age groups. For audio streaming, access to large catalogues of music and convenience are cited as top reasons for using a streaming service.

Increase in audio streaming engagement is highest in older age groups



The main reasons for enjoying audio streaming



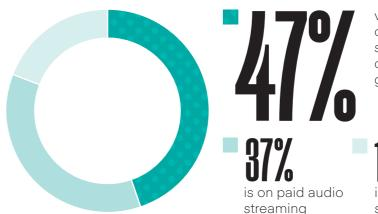
"Instant access to "Listen to what I want, millions of songs." when I want."



"It's the most convenient way to listen to music."



On-demand video streaming




video share of on-demand streaming consumption globally

15% is on free audio streaming

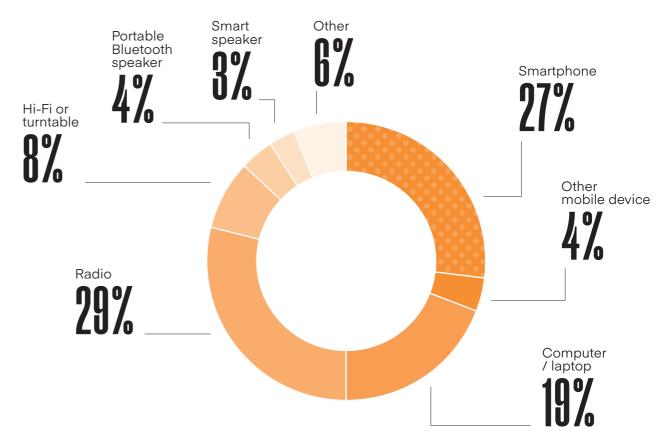


used YouTube for music in the past month



Rapid adoption of smartphones by younger users.

Global device share of music listening time



Number that used smart speakers for music in the last three months



Global



US



UK

Younger users rapidly adopting smartphones for music listening

Global share of music listening on a smartphone

of 16-24-year olds' total music listening time is on a smartphone



Germany



Sweden

of 16-24-year olds chose a smartphone when asked "If you only had one device to listen on..."

A global picture of music lovers

A profile of music lovers



Listen to 50% more music each week

75%

Listen to 75% more music on-demand (e.g. through streaming services)



Listen to twice as much music through streaming services



Are almost twice as likely to use audio streaming for music



Are twice as likely to pay for a streaming subscription



Listen to twice as much music on CD or vinyl



Are more than twice as likely to use TikTok and Snapchat on a daily basis



Listen to music at gigs or concerts almost three times as much

Across the world, highly engaged music fans are exploring new ways to listen to their favourite artists.

Music is loved globally








More than half say they love or are fanatical about music

Loving music is highest amongst 16-24s

ly a small number say music is 'unimportant' to them

Countries with a high % that say they are music lovers or music fanatics



Top three listening activities:



70% In the car



04% Relaxing a

home



Gooking of cleaning

Top 10 favourite genres globally

#01 | Pop

#02 | Rock

#03 | Oldies

#04 | Hip-hop/Rap

#05 | Dance/Electronic

#06 | Indie/Alternative

#07 | K-Pop

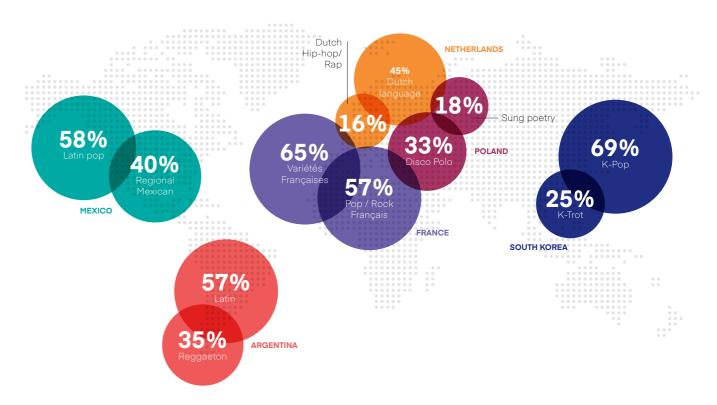
#08 | Metal

#09 | R&B

#10 | Classical

This year's Top 10 paints a diverse picture of music listening, with local genres performing well in numerous countries.

Local music genres embraced by fans



When asked 'What music do you typically listen to?'

Hip-hop and rap popular with young fans globally

4X

16-24s are more than four times as likely to choose hip-hop or rap as their favourite genre as any other age group

1 in 5

In South Africa (27%), Russia (23%), Poland (24%) and Germany (21%) more than one in five 16-24s say hip-hop / rap is their favourite genre

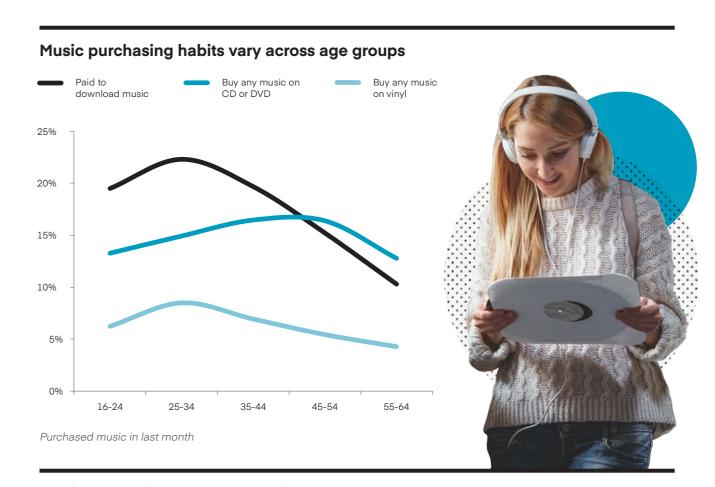
26%

In France, over a quarter (26%) of 16-24s say that French-language urban music or hip-hop / rap is their favourite genre of music

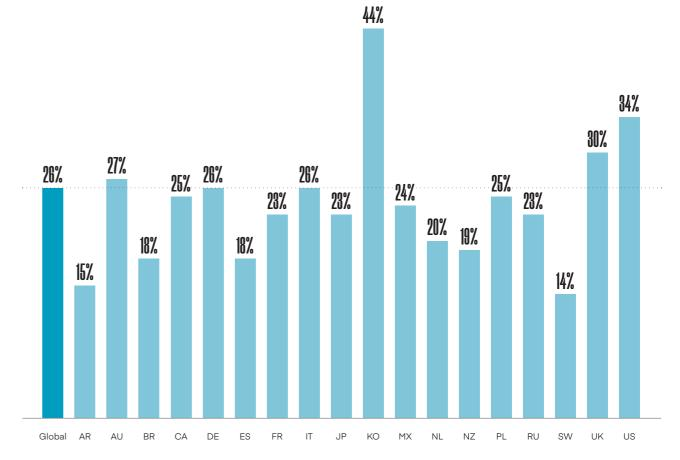




A snapshot of engagement with physical formats and digital downloads globally.



Music purchasing across countries



Any music purchased in the last month (CDs, vinyl, downloads)

Radio listening



Across the world, radio remains an important part of people's music listening experience.

Devices used to listen to music on the radio



T10/ 0 use a smartphone



45%

use a smart speaker or voice-activated speaker

use a standalone radio

Total hours spent listening to music on broadcast radio

Netherlands

10.5 hrs



Poland

9 hrs



Germany

8.3 hrs



New Zealand

7.3 hrs



South Africa


7 hrs





Radio listening includes broadcast radio (live or catch-up) and internet radio stations or services. It does not include the "radio" function on dedicated music streaming services.

Unlicensed music



Using unlicensed sources to listen to or download music, otherwise known as copyright infringement, remains a threat to the music ecosystem.

Access to music through copyright infringement

used copyright infringement as a way to listen to or obtain music in the past month **30%** of 16-24s



stream rip music

34%

illegal practice of creating a downloadable file from content that is available to stream online. It is now the most prevalent form of online music copyright infringement.



of those accessing content by unlicensed means would choose on-demand streaming to find and listen to music if copyright infringement was no longer an option

Social media plays a large part in engagement with music.

Time spent listening to music each week

17.7 hns

Device usage in past three months

use smartphones to listen to music



Listening activities





Favourite genre

#01 | Pop

#02 | Oldies

#03 | C-Pop

#04 | Soundtracks

#05 | Folk

#06 | Classical / Opera

#07 | Rock

#08 | Dance / Electronic

#09 | Singer-songwriter

#10 | Chinese Traditional Opera

Social media usage

74%

use social media sites or apps to listen to music or watch music videos

*Any social media sites or apps used to listen to music or watch music videos in the last day

Local music dominates favourite genres.

Time spent listening to music each week

10.1 hns

Device usage in past three months

use smartphones to listen to music



Listening activities



Relaxing at hom

45° At a par



Favourite genre

#01	Bol	lywood	New

#02 | Bollywood Old (Kishore, Rafi etc.)

#03 | Other regional music (e.g. Telugu, Tamil, Marathi, Bhojpuri)

#04 | Punjabi

#05 | Pop

#06 | Hip-Hop / Rap

#07 | Oldies

#08 | Devotional /
Spiritual Music

#09 | Indian Classical Music - Hindustani

#10 | Soundtracks

Social media usage

use social media sites or apps to listen to music or watch music videos

*Any social media sites or apps used to listen to music or watch music videos in the last day

Country focus

Highly engaged listeners in Mexico embrace music in all aspects of their lives.

Time spent listening to music each week

Device usage in past three months

of consumers use smartphones to listen



Listening activities



4





commute



Exercising / at the gym

44%

At bars of clubs



Favourite genre

#01 | Rock

#02 | Pop

#03 | Latin pop

#04 | Regional Mexican

#05 | Oldies

#06 | Dance / Electronic

#07 | Latin

#08 | Reggaeton

#09 | Indie / Alternative

#10 | Metal

Social media usage

use social media sites or apps to listen to music or watch music videos

*Any social media sites or apps used to listen to music or watch music videos in the last da

Country focus

Home-grown talent amongst favourite genres. Time spent listening to music each week

Device usage in past three months





listening time is on a smartphone

Listening activities









Favourite genre

#02 | Pop

#03 | K-Trot

Classical / Opera #04 |

#05 │ R&B

Soundtracks #06

Rock #07 |

Dance / Electronic

Christian / Gospel #09

Hip-Hop / Rap

About IFPI









IFPI is the organisation that promotes the interests of the international recording industry worldwide. Its membership comprises some 1,300 major and independent companies in almost 60 countries. It also has affiliated industry groups in 56 countries. IFPI's mission is to promote the value of recorded music, campaign for the rights of record producers and expand the commercial uses of recorded music in all markets where its members operate.





Insight and Analysis

Insight@ifpi.org

+44 (0)20 7878 7900

IFPI.org | | | IFPI_org

